# COVID-19 Screening In the Harvard Public Schools

Dr. Linda Dwight, Superintendent
Shannon Molloy, School Committee Vice Chair
Liz Ruark, Covid-Safe Schools
Toby Bazarnick, Covid-Safe Schools

#### Why Screening Is So Important

- Find and quarantine people without symptoms before they can spread the virus
- Prevent disease spread in the greater community
- Additional evidence that anti-COVID procedures and practices are working
- Peace of mind
- Provides data that can be used to inform future school policies

# Screening Is One Piece of the Safety Puzzle

- Not a magic bullet
- Masking, distancing, and hand-washing remain CRUCIAL

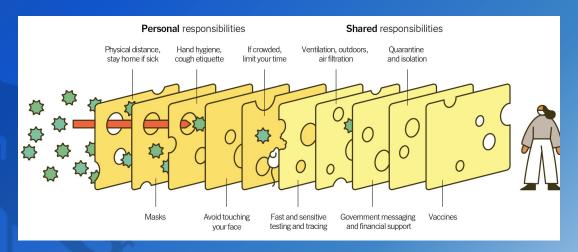


Image by Rose Wong, NY Times; adapted from Ian M. Mackay (virologydownunder.com) and James T. Reason

# Participation, Privacy, and Frequency

- Screening is voluntary
- Based on surveys, at least 80% of families and staff want to participate
- Individuals' privacy will be maintained
- Weekly screening as long as funding available

#### Pooled PCR Tests at the Broad Institute

- PCR test ("gold standard")
- Colleges, universities
- K-12 public schools
- Pooled testing



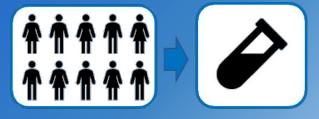
#### **Pooled Screening Costs Less**

Ten Samples → Ten Tests



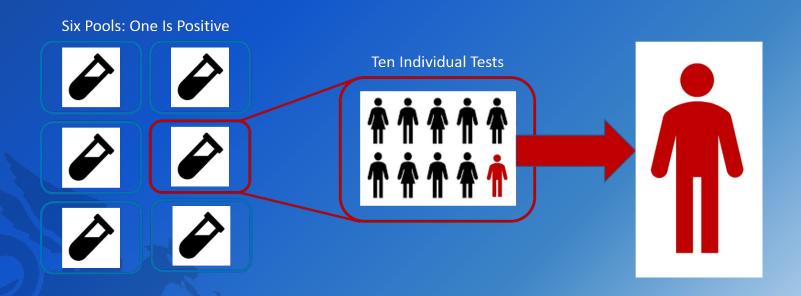


Ten Samples → One Pooled Test





# **Positive Pools**



#### **Testimonial**

"Our experience has been exceptional. . . . We have been testing weekly since August, with literally no issues."

"I cannot imagine trying to do this effort to reopen school and keep our students and employees safe without the partnership with CIC."

Charles B. McCullagh, Jr., CFO
The Williston Northampton School

# **Funding**

- Cost of program: \$10.50 / individual / week plus supplies, overhead
- Approximately \$163K for rest of school year
- First two weeks of screening funded by School Committee, PTO,
   and Harvard Teachers Association
- After that, screening funded by donations
- Donors → Harvard Schools Trust → Gifts to school system

#### Fundraising

- Individuals
- Matches
- Local businesses
- Foundations


















#### Fundraising: Overview



- "Success" = any screening
- Have \$10K seed for pilot + 1 week
- Cost is \$8K / week, for projected participants
- 21 weeks of school remain
- Maximum program cost = \$163K
- Parent demand will drive early donations
- Later donations by corporate
   matches, businesses, foundations

#### Fundraising: Entire School Year = \$163K



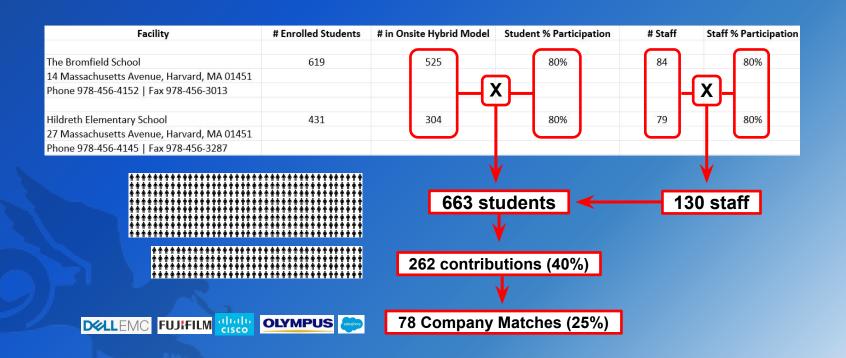






<u>Donor Type</u>	Goal Rate	Goal \$ Ave		Goal #	<u>Projections</u>		
<u>Individuals:</u>							
Donors:	\$50 - \$250+ ea.	\$200	Χ	250	=	\$50,000	
Super-Donors:	\$1K - \$3K ea.	\$1,500	Χ	12	=	\$18,000	
Company Matches:	\$50 - \$3K	\$300	X	78 (25% of donors)	=	\$17,625	
Entities:							
Small Businesses:	\$1K - \$5K	\$2,000	Χ	12	=	\$24,000	
Large Businesses:	\$10K - \$25K	\$15,000	Χ	2	=	\$30,000	
Foundations:	\$5K – \$10K	\$7,500	Χ	3		\$22,500	
				TOTAL	S:	\$162,125	

#### Fundraising: 50% from Individual Donations



# Projected Program Costs (1st 7 weeks)

21 school weeks		(TBS students)	(staff & students)						
\$163K	VACATION							VACATION	
	NO SCHOOL							<b>NO SCHOOL</b>	
Week Ending:	1/1/2021	1/8/2021	1/15/2021	1/22/2021	1/29/2021	2/5/2021	2/12/2021	2/19/2021	2/26/2021
Hildreth Elementary (K-5)									
staff	0	0	63	63	63	63	63	0	63
students	0	0	243	243	243	243	243	0	243
Bromfield (6-12)									
staff		0	67	67	67	67	67		67
students	0	420	420	420	420	420	420	0	420
WEEKLY TOTALS:	0	420	794	794	794	794	794	0	794
Rate / sample	\$10	\$10	\$10	\$10	\$10	\$10	\$10	\$10	\$10
HPS Projected Payments to Vendor:	\$0	\$4,200	\$7,936	\$7,936	\$7,936	\$7,936	\$7,936	\$0	\$7,936
				Jan Total:	\$28,008			Feb Total:	\$23,808

# Projected Program Costs (remaining 15 weeks)

							VACATION			ADULT					LAST WEEK
							NO SCHOOL			VACCINE					OF SCHOOL
3/5/2021	3/12/2021	3/19/2021	3/26/2021	4/2/2021	4/9/2021	4/16/2021	4/23/2021	4/30/2021	5/7/2021	5/14/2021	5/21/2021	5/28/2021	6/4/2021	6/11/2021	
	* -20														
63	63	63	63	63	63	63	0	63	63	0	0	0	0	0	0
243	243	243	243	243	243	243	0	243	243	243	243	243	243	243	243
67	67	67	67	67	67	67	0	67	67	0	0	0	0	0	0
420	420	420	420	420	420	420	0	420	420	420	420	420	420	420	420
794	794	794	794	794	794	794	0	794	794	663	663	663	663	663	663
734	134	7.54	134	734	734	7.54	U	754	734	003	003	003	003	003	003
\$10	\$10	\$10	\$10	\$10	\$10	\$10	\$10	\$10	\$10	\$10	\$10	\$10	\$10	\$10	\$10
N. 1000000				N. 1. 1. 1. 1. 1. 1. 1. 1. 1. 1. 1. 1. 1.		4.51700000	•30000			•		A. Branch	1.0000		•
\$7,936	\$7,936	\$7,936	\$7,936	\$7,936	\$7,936	\$7,936	\$0	\$7,936	\$7,936	\$6,632	\$6,632	\$6,632	\$6,632	\$6,632	\$6,632
	I.	/lar Total:	\$31 7//				Apr Total:	\$31 7//			May Total:	\$27.832		Jun Total:	\$10 896
	IV.	iai iotai.	731,744				Apr Total.	731,144			viay i otal.	727,032		Juli Totali	713,030

#### **Impact**

- Peace of mind for teachers and families
- Ability to isolate non-symptomatic cases swiftly
- Additional evidence that anti-COVID measures are working
- Additional data to inform future policy revisions

